



Products have been on the market for over 35 years and remain one of the leading brands in the U.S. and around the world. Made with unique, exclusive U.S.A. materials and manufactured in the U.S.A., we are proud of our heritage of innovation and product improvement. We continue to add new breast forms and bra styles to meet the changing needs of today's mastectomees.

NEARLY ME® breast forms come in several shapes, weights and softnesses to help you match your customer's natural breast as closely as possible. Because of these variations, we have created distinctive form "profiles" in our symmetrical triangle and symmetrical oval forms to help in the fitting process selection. Reference these styles and their recommended profiles when determining a form style for your customer:

Full forms...

- •Full at the top and bottom
- Recommended for a full breasted woman who has had a modified radical or radical surgery and whose natural breast is firmer and round.

Semi-full &Tapered forms...

- •Full at the bottom
- Recommended for an average breasted woman who has had simple or modified radical surgery and whose natural breast is soft and round.

Modified forms...

- •Shallow in total depth and do not add alot of projection.
- Recommended for women who have more remaining tissue under the arm or on the front of the chest after surgery, or who have small rounded natural breasts.



Ruth Handler, creator of the BARBIE*
Doll, former CEO of Mattel Corporation,
double mastectomee and originator of the
NEARLY ME® Brand.

Back profiles...

• A Curved Back is found on many triangle and classic style forms. These forms contour to the chest wall and rib cage and lay close to the chest for a secure and natural fit.



Also consider:

- The softness, the weight and drape of the remaining natural breast.
- The remaining natural tissue left on the surgical side.
- The type of surgery that the woman has had.

• A Flat Back with a slight concavity in the middle is found on the oval, butterfly and certain triangle style forms. This back works well for flat surgical surfaces or where the surgical site does not curve under the arm.

Remember, fitting a prosthesis is "more art than science" and the ultimate goal is to match the remaining breast as closely as possible.

Prostheses Fitting Guide:

All numerically sized breast forms are easy to fit. Use the following Fitting Guide to help choose an initial size for your customer. The size of the form is dependent on the measured bra size but the indicated sizes are ONLY A GUIDELINE.

Cup Size	32	34	36	38	40	42	44	46	48	50
Α	1	2	3	4	5	6	7	8	9	10
В	2	3	4	5	6	7	8	9	10	11
С	3	4	5	6	7	8	9	10	11	12
D	4	5	6	7	8	9	10	11	12	13
DD	5	6	7	8	9	10	11	12	13	14

*The SO-SOFT® Classic and the NEARLY ME CASUAL® Classic asymmetrical forms are sized by bra sizes, ie. 34B, 36C etc. Again the bra size is ONLY A GUIDELINE and depends on remaining tissue. See price list for exact sizes.

NEARLY ME LITES® Lightweight Forms

- 6 great styles to fit all figures and surgeries
- 25% lighter in weight than standard silicone
- New thin highly resilient matte outer film for a natural look and feel
- New softer silicone gel shapes to the body and bra
- Symmetrical shapes fit both sides of the body
- Available in beige & soft sable skin tones (soft sable special order only)
- Optional cloth cover included with each
 - 2 year warranty against manufacturing defects
- Made in the U.S.A.



#245 Full Oval

- Can be turned in different directions for best fit
- Broad oval shape with short wide wing
- Full projection profile at center
- Flat back yet slightly concave
- Sizes 1-10



#265 Full Triangle

- For a rounder, fuller figure and sits lower on the chest
- Broad triangle shape with shorter full upper wing
- Full projection profile at centered nipple
- Curved back to hug the chest wall
- Sizes 1-12



#385 Semi-full Triangle

- Most popular triangle shape extends higher on the chest wall.
- Wider based triangle with longer upper wing
- Semi-full projection with lower nipple apex and tapered wing
- Flat back yet slightly concave
- Sizes 1-14



#765 Modified Triangle

- Modified to fit over more remaining natural tissue
- Broad triangle base with shorter upper wing
- Modified depth gives shallow projection
- Curved back to hug chest wall
- Sizes 1-12



#775 Tapered Oval

- Shallow fill under the arm or up on the chest wall
- Elongated oval shape
- Modified projection with a thin tapered wing
- Flat back yet slightly concave
- Sizes 1-14



#785 Tapered Triangle

- Mimics an older, larger draping natural breast
- Broad triangle base with short tapered upper wing
- Full projection at lower nipple apex
- Curved back hugs the chest wall
- Sizes 1-12

- Best forms for uneven chest walls to give a customized personal fit
- 30% lighter in weight than standard silicone
- New thin highly resilient matte outer film for a natural look and feel
- New softer extra lightweight silicone gel front with clear flowable gel back that flows to fill cavities and mold to the chest wall
- Symmetrical shapes fit both sides of the body

- Available in beige & soft sable skin tones (soft sable special order only)
- Optional cloth cover included with each
- 2 year warranty against manufacturing defects
- Made in the U.S.A.









#355 Butterfly Flowback

- 2 equal wings can give an asymmetrical fit when specifically needed
- Can be turned in different directions for best fit
- Semi-full Butterfly with short full wings
- Modified projection with centered nipple
- Sizes 1-10

#365 Full Oval Flowback

- Can be turned in different directions for best fit.
- Broad oval shape with short wide wing
- Full projection profile at centered nipple
- Sizes 1-10

#375 Triangle Flowback

- Most popular triangle shape extends higher on the chest wall
- Wider based triangle with longer upper wing
- Semi-full projection with lower nipple apex and tapered wing
- Sizes 1-14

○ VEARLY © E® Semi-full Triangle Forms

• Most popular triangle shape for the average more mature figure

• Semi-full triangle with extended tapered upper wing fills space higher on chest wall

• Wider base than the curved back triangles

• Lower nipple apex matches drape of more mature natural breast tissue

• Standard weight and extra lightweight (35% lighter)

Symmetrical shape fits both sides of the body

 Available in beige & soft sable skin tones (soft sable special order only)

- Optional cloth cover included in each
- 2 year warranty against manufacturing defects
- Made in the U.S.A.

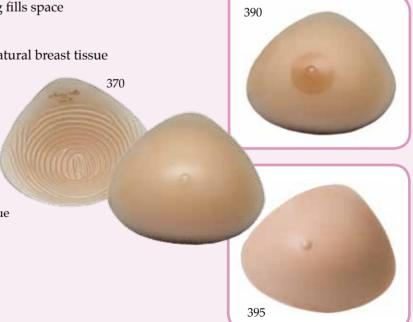
#370, #390 and #395 Semi-full Triangles

- #370 Standard weight is the closest weight to natural tissue
- #390 Standard weight with internal silicone nipple
- #395 Extra lightweight "whipped" silicone is 35% lighter in weight than standard gel
- Sizes:

#370 1-14

#390 1-12

#395 1-16



○ VEARLY ME BASIC® Modified Forms in 3 styles & 2 weights

- Economical alternative for women on a budget
- 3 great styles and 2 weights to fit all figures and modified surgeries
- Available in standard weight and extra lightweight (35% lighter) "whipped" silicone
- Highly durable outer polyurethane film offers long lasting wear
- Available in beige & soft sable skin tones (soft sable special order only)
- Optional cloth cover included with each
- 2 year warranty against manufacturing defects
- Made in the U.S.A.



#830 & #835 Tapered Classic

- #830 Standard weight gel #835 Extra lightweight gel
- Asymmetrical, rights and lefts
- Shaped like a bra cup for the right or left side
- Semi-full projection with tapered top and side wings with lower nipple apex
- Curved back to hug the chest wall
- Sizes 1-10, rights and lefts



#860 & #865 Modified Triangle

- #860 Standard weight gel
 #865 Extra lightweight gel
- Symmetrical, fits either side of the body
- Broad triangle base with shorter upper wing
- Modified triangle shape to fit over remaining natural tissue
- Shallow projection with modified short wing
- Curved back to hug the chest wall
- Sizes 1-12



#870 & #875 Modified Tapered Oval

- #870 Standard weight gel #875 Extra lightweight gel
- Can be turned in different directions for best fit
- Elongated oval shape
- Modified projection with a thin tapered wing.
- Flat back yet slightly concave
- Sizes 1-14

VEARLY ME®

Equalizers, Shells and Partial Forms

 3 distinctive partial form styles for a variety of conservative surgeries like segmentals, lumpectomies or uneven reconstruction



- Standard silicone only in beige skin tones
- 2 year warranty against manufacturing defects

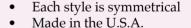
#250 & #251 Triangles

- Thin, triangular partial form and shell fits over remaining tissue to help fill out the breast
- #250 thin with a tapered concave back
- #251 extra thin with a very concave back
- Concave and very concave
- Sizes: #250 sz 1-10, #251 sz 3-10



#270 Oval

- Can be placed anywhere around the chest area where fill is needed
- Rounded oval shape
- Tapered concave back
- Thin tapered domed shell
- Sizes 1-6





#290 Fill Insert

- Partial form to fill in around or under breast after lumpectomy or segmental surgery
- Tapered pushup shape
- Rounded front
- Sizes 1-3

SPECIAL ORDER SILICONE BREAST FORMS

VEARLY ME® SO-SOFT® Full Forms in Standard Weight

- 3 full styles fill chest area when more tissue has been removed from surgery
- Standard weight silicone closely matches the weight of natural tissue and can help balance the body
- Smooth front design allows forms to be positioned for a personalized fit
- Available in beige & soft sable skin tones
- Both colors are special order only
- Optional cloth cover included with each
- 2 year warranty against manufacturing defects
- Made in the U.S.A.



#230 Full Classic

- Asymmetrical, specifically rights & lefts
- Classic with short underarm and upper chest wings
- Full projection with smooth front styling
- Curved back to hug the chest wall
- Sizes: 30A-42DD (bra sizes)



#240 Full Oval

- Symmetrical, fits either side of the body
- Broad oval shape with short wide wing
- Full projection with smooth front styling
- Flat back yet slightly concave
- Sizes: 1-10



#260 Full Triangle

- Symmetrical, fits either side of the body
- Broad triangle shape with shorter full upper wing
- Full projection with smooth front styling
- Curved back to hug the chest wall
- Sizes: 1-12

NEARLY ME FREESTYLE® Athletic Forms

- 3 symmetrical styles to fit in any swimsuit
- Standard weight silicone closely matches the weight of natural tissue to help balance the body
- Clear silicone only

- All styles are special order only
- 1 year warranty against manufacturing defects
- Made in the U.S.A.



#320 Modified Oval

- Modified oval shape fits well into swimsuit cups.
- Rounded modified oval with no upper wing
- Full projection at center nipple
- Flat back yet slightly concave to reduce weight and improves fit.
- Sizes 1-10



#360 Full Triangle

- Full triangle shape works well in full cup swim suits.
- Broad triangle shape with shorter full upper wing
- Full projection profile at centered nipple
- Curved back to hug chest wall
- Tapered concave back to reduce weight
- Sizes 1-10



#380 Semi-full Triangle

- Fits well in tank type swim suits
- Semi-full triangle with extended tapered upper wing fills space higher on chest wall
- Modified with lower nipple apex
- Back: Flat yet slightly concave
- Sizes 1-12

VEARLY ME CASUAL® Foam Breast Forms

- 4 styles of after surgery foam forms that are companion forms to our standard silicone forms
- Wear for after surgery, relaxing, during various athletic activities, swimming or sleeping
- Made of soft polyurethane foam and covered in a smooth polyester fabric that doesn't snag or shrink after washing
- Washable, reusable and extremely durable

- Weighted styles have metal pellet cores
- 3 styles come with security tabs that can be permanently sewn into nightgowns or swim suits
- Available in beige skin tone only
- 3 styles are available in weighted and nonweighted versions
- Made in the U.S.A.



#400 Triangle

- Non-weighted only
- Companion shape to the Semi-full triangle style
- Sizes 1-12
- Security tab on each



#410 & #550 Asymmetrical Classic

- #410 non-weighted in 16 bra sizes, 32A-42D.
- #550 weighted in sizes 1-8
- Security tab on each



#420 & #560 Modified Triangle

- #420 non-weighted in sizes
 1-12
- #560 weighted in sizes 1-12
- Security tab on each



#430 & #570 Standard Oval

- #430 non-weighted in sizes
- #570 weighted in sizes 1-12.

- Cotton/spandex for breathability and flexible support
- Hidden built-in polyester bust liner helps wick away perspiration
- Hidden pockets hold lightweight forms or fiberfill "puffs" for shaping
- Wide elastic underband holds bust liner in place
- Hidden drain tube pouch

- Flat outer princess seams for a smooth fit under any outer garment
- Fiberfill puffs sold separately to indvidualize fit to each customer
- White only
- Sizes small-3X
- Made in the U.S.A.



After Surgery Discharge Kit

- Pre-selected mix of products for right after breast surgery
- Kit includes the NEARLY ME® Camisole and Leisure Bra, RETOUCH® Silicone Scar Reduction Sheeting and a NEARLY ME CASUAL® Modified Foam Triangle
- Camisole, bra and the foam triangle are sized small-3X

#500 Cotton Leisure bra for after surgery

- Soft comfortable stretch cotton leisure bra gives breathable support
- Great for after surgery, leisure wear or sleeping
- Full coverage over the breast, under the arm and across the back
- Cups have soft cotton pockets to help protect tender skin and a form
- Works well with the NEARLY ME CASUAL® Forms
- Fabric stretches to fit A-D cups & sizes are by the bra band size



• 93% cotton & 7% spandex

White only

• Sizes:

Small...... fits 32-34 Medium..... fits 36-38 Large.... fits 40-42 X-Large.... fits 44-46

XX-Large..... fits 48-50



○ VEARLY ② ME® Mastectomy Bras



#510 Molded Cup - Average to Full

- Full coverage molded cup bra
- No underwire to stick or pinch the body yet supportive
- Full rounded shape like traditional molded cup bras
- 5/8" elastic straps with front adjustments
- Broad side panels give full underarm coverage
- Soft cotton pockets in each cup
- 83% nylon & 17% spandex
- Imported
- Colors: Beige only

Beige

Sizes:

34A - 40A

34B - 44B

34C - 44C

36D - 44D 2 back hooks on all sizes



#530 Soft Seamless Cup - Average

- Full coverage for the average figure in a soft seamless bra
- Comfortable breathable microfiber fabric offers a soft rounded look
- Back strap adjustments on contoured straps
- Broad side panels for full underarm coverage
- Microfiber pockets in each cup wicks away moisture
- 85% nylon & 15% spandex
- Imported.
- Colors: Cream & nude | Cream

Cream Nude

- Sizes: 34A - 44A 34B - 44B 34C - 44C
- 3 back hooks on all sizes

34D - 42D



#600 Lace Bandeau - Average to Full

- Pretty soft cup bra with delicate lace styling
- Wide side panels give support & added coverage
- Firm ¾" satin elastic straps hug the shoulders
- Cotton lined pocketed cups for comfort & security
- 76% nylon, 20 % cotton & 4% spandex
- Imported
- Colors: Beige, white, black, pink, coffee, red, navy & raspberry

Beige	Coffee		
White	Red		
Black	Navy		
Pink	Raspberry		

Sizes:

32A - 44A

32B - 48B

34C - 48C

34D - 48D

34DD - 48DDD 34DDD - 48DDD

(white, beige & black only)

- 2 back hooks: 34-38AA &A, 34-36B & 34C;
 - 3 back hooks: 40-44AA & A, 38-42B, 36-40C, 34-40D & 34-36DD cups
 - 4 back hooks: 44-48B, 42-52C & D, 38-52DD, 36-52DDD



#610 Lace Wide Band - Shallow to Average

- Pretty lace soft cup design in a wide band style
- Great for bi-laterals or for someone who needs extra support under the breast
- Wide side panels under the arms give support & added coverage
- Firm 34" satin elastic straps hug the shoulders
- Cotton lined pocketed cups for comfort & breathability
- 96% polyester & 4% spandex
- Imported
- Colors: White only

White

Sizes:

34A - 42A

34B - 46B

34C - 48C

34D - 48D

36DD - 48DD

5 back hooks on all sizes

#620 Lace Soft Cup - Shallow to Average

- Soft cup bra with delicate lace styling
- Fits like style #610 but without the wider support band
- Wide side panels under the arms give support & added coverage
- Firm ¾" satin elastic straps comfortably hug the shoulder
- Cotton lined pocketed cups for added comfort
- 96% polyester & 4% spandex
- Imported
- Colors: White and beige

White Beige

#630 Plain Soft Cup - Shallow to Average

- A well-fitting inexpensive bra that works with any of the more modified prostheses
- Wider side panels under the arms for extra support and coverage
- Firm ¾" satin elastic straps hug the shoulders
- Cotton lined pocketed cups for comfort & added security
- 86% nylon & 14% spandex
- Imported
- Colors: White, beige, black, silver & taupe



Sizes:

Sizes: 34A - 42A

34B - 46B

34C - 48C 34D - 48D

36DD - 48DD

3 back hooks on all sizes

34AA - 40AA 34A - 44A 34B - 46B, 48B 34C - 48C, 50C - 52C 34D- 48D, 50D - 52D 34DD, 36DD - 48DD, 50DD - 52DD 36DDD - 52DDD These additional sizes are available in white &

 3 back hooks: All AA, A & B cups, 34C- 42C, 34D - 40D, 34DD - 40DD & 36DDD-38DDD

beige only

4 back hooks: 44C - 52C, 42D - 52D & 42DD - 52DD 40DDD - 52DDD



#640 Jacquard Soft Cup - Average to Full

- Pretty jacquard fabric makes this full cup bra beautiful as well as a great fit
- Wider side panels for extra support and coverage
- Firm ¾" satin elastic straps hug the shoulders
- Cotton lined pocketed cups for comfort and security
- 95% polyester & 5% spandex
- Imported
- Colors: Cream & taupe

Cream

Taupe

Sizes:

34A - 44A

34B - 46B 34C - 48C

34D- 48D

36DD - 48DD

- 3 back hooks: All A,B,C sizes 34D, DD-40D & DD
 - 4 back hooks: 42D & DD -48D & DD

#650 Front & Back Closure - Average

- Same pretty styling as our popular Plain Soft Cup Bra but with front and back hook design
- Perfect for women who have difficulty hooking bras from the back but still need additional band adjustments
- Wide side panels for full side coverage
- Firm ¾" elastic straps reduce cup bounce
- 76% nylon, 20 % cotton & 4% spandex
- Imported
- Colors: White & beige White

White Beige

• Sizes:

34A - 42A

34B - 44B

34C - 44C

36D - 44D 36DD - 44DD

- 2 back hooks: All A & B cups,
 - 3 back hooks: All C & 36D cups
 - 4 back hooks: 38 44D & all DD cups
- 5 front hooks: All A, B, 34 36C cups
 - 6 front hooks: 38 44C, all D & DD

Sizes:

34A - 42A

34B - 44B

34C - 46C

34D - 46D

36DD - 46DD

36DDD-46DDD

(white, beige & black only)

- 2 back hooks: All A & B cups 3 back hooks: All C cups & 34 - 36D cups
 - 4 back hooks: 38 46D, all DD & DDD cups



#660 Lace Cami Bra - Average to Full

- Beautiful lace and satin cup bra in "V" support styling
- Stretch lace insert between cups offers added coverage.
- Wide firm ¾" elastic straps help eliminate cup bounce.
- Back strap adjustments
- Broad side panels give full underarm coverage
- Cotton lined pocketed cups for added comfort
- 76% nylon, 20% cotton & 4% spandex
- Imported
- Colors: White, beige, black, coffee & navy

White Beige Black Coffee Navy



#670 Lace Front Closure - Average

- Same pretty styling as our popular Lace Bandeau but with front hook design.
- This style works well for women who have difficulty hooking bras from the back due to arthritis or other physical issues
- Firm ¾" elastic straps offer comfort and stability
- 76% nylon, 20 % cotton & 4% spandex
- Imported.
- Colors: White, beige & black White

Beige

Black

Sizes:

34A - 40A

34B - 42B

34C - 44C 36D - 44D

36DD - 44DD

5 front hooks: All A, B 34-36C

6 front hooks: 38-44C, all D & DD

Sizes:

34A - 44A

34B - 46B

34C - 48C

34D-48D

36DD - 48DD

3 back hooks: All A, B, C sizes 34D & DD-40D & DD

4 back hooks: 42D, DD -

48D & DD



#680 Lace Accent - Shallow to Average

- Same great fit as Style #610, 620 and #630.
- Gives full coverage over the breast area with just a touch of pretty lace at the top of each cup
- Wider underarm side panels offer greater support & coverage.
- Firm satin elastic straps help eliminate strap slippage.
- Breathable cotton pockets help hold prostheses in
- 96% polyester & 4% spandex
- **Imported**
- Colors: White & beige

White

Beige



#690 Zebra Soft Cup - Average

- Pretty soft cup bra in fashionable zebra print nylon fabric
- Great fit with horizontal seam styling creates natural
- Wide side panels in black stretch fabric gives extra
- support & added coverage
- Firm ¾" satin elastic straps hug the shoulder to help stay in place and reduce cup bounce
- Cotton lined pocketed cups for comfort and breathability
- 76% nylon, 20% cotton & 4% spandex
- Imported.
- Colors: Black and white zebra print



Sizes:


32A - 44A 32B - 48B

34C - 48C

34D-48D

34DD - 48DD

- 2 back hooks: All A & B cups
 - 3 back hooks: All C cups & 34-36D cups
 - 4 back hooks: 38-48D, all DD cups



#700 Lace M-Frame - Average to Full

- Lace M-Frame bra with delicate lace styling on the top half of each cup is designed for the fuller figure
- Gives higher and greater coverage on the chest for good support
- M-frame design helps separate the cups and support each breast on the sides and up the chest
- Wide side panels under the arms give support and added coverage
- Solid ¾" non-stretch straps comfortably hug the shoulder, help reduce cup bounce yet are soft and adjustable
- Cotton lined pocketed cups for comfort & breathability
- 85% nylon & 15% spandex
- **Imported**
- Colors: White & beige

White

Beige

Sizes:

36B - 44B

34C - 48C

34D-48D 34DD - 48DD

3 back hooks on all sizes

√EARLY ME® Fitting Accessories



Attachable Nipples

- Attachable nipples require no adhesive
- Fits on any silicone breast form for a more natural look if needed
- Can be worn on natural breast as well
- Made of 100% soft molded silicone
- Washable and reusable
- Sizes small & large
- Available in 2 colors, tan & sable
- Stock item



Comfort Covers

- Additional stretch nylon & cotton covers are available if a woman wishes to have several on hand
- nylon spandex & cotton
- Variety of sizes and shapes to fit all silicone breast forms
- Available in 2 colors, beige & sable
- Stock items in beige only



Ready PocketTM Cup Liner

- NEARLY ME® READY POCKET™ Cup Liners are pre-cut stretch cotton fabric pieces that can be sewn into any fashion bra to create a pocket for a breast form
- Liners have a tuckable edge to help keep form in place.
- Great for swimsuits
- Polyester & spandex
- 6 sizes to fit various bra cups
- White, beige and black
- Stock item



Foam Fitting Pads

- Soft cotton covered foam pads.
- Variety of symmetrical & asymmetrical shapes
- Placed behind forms to add depth without adding weight
- Washable, reusable and durable
- Can be attached to forms with adhesive discs
- Made in U.S.A.
- Fabric cover polyurethane foam
- Shapes: Flat asymmetrical & oval; Contoured classic, triangle & bra insert
- Sizes in Flat: small large Contoured: sizes 1-6
- Beige only
- Stock item

Double-Sided Body Tape Discs

 Help hold pads in place against any form and are available in 30 and 90 day packs



Silicone Security Strips & Discs

- Thin silicone strips & circular discs help hold silicone breast forms, partials and shells in place when wearing forms directly against the skin.
- Gentle to skin as well as the forms
- Strips & discs are self adhesive
- Conform to the chest wall
- A quick, easy way to secure forms to the body
- Each strip or disc peels off easily after use and is washable and reusable
- Leaves no residue on form or the body
- Made in U.S.A.
- 99% silicone elastomer, 1% film liner
- Sizes: 1" x 4", 3 strips/bag
 Large disc 2.5" diam, 2/bag
 Small disc 1.75" diam, 4 bag
- Stock Item: Yes



RETOUCH[®] Silicone Scar Reduction Sheets

- Soft, adherent silicone sheets soften and flatten raised scar areas caused by surgery, burns or cuts
- Conform to the body for more affective coverage
- Can be cut to any shape
- Washable & reusable for months of applications
- Use on old as well as new scars
- Once the scar is changed it will not change back
- Made in U.S.A
- 96% clear silicone, 3% nylon spandex, 1% polyurethane
- Sizes: 1.4"x2.4", 3.5"x3.5", 1.5"x3.5", 5"x7", 7"x10", small-large breast anchor shapes & 16" tummy tuck strip.
- Stock item

GENERAL COMPANY INFORMATION

MINIMUM ORDERS: Must have an opening order of \$500 and a \$50 minimum reorder. Must provide tax ID number and credit information.

CREDIT TERMS: Standard payment terms with approved credit are NET 30 DAYS from invoice date. All merchandise shipped is invoiced on the date of shipment.

SPECIAL TERMS: May be available on introductory offers and special promotions. These should be discussed with your Sales Representative.

DISCOUNTS: If offered, will be indicated on the invoice and calculated from the INVOICE DATE. Discounts taken from the receiving date cannot be honored and will be charged back to your account.

FINANCE CHARGES: A 2% finance charge is applied to any overdue balance on a monthly basis.

CONSIGNMENT: We do not offer consignment terms on any of our products or in conjunction with any special or seasonal promotions.

PREPAYMENT/COD: Customers purchasing on COD or checkwith-order basis must pay by cashiers check, money order or credit card. Any freight or handling charges assessed by carrier will be included in the total. Nearly Me Technologies, LLC. (NMT) does not accept COD refusals.

PURCHASE ORDERS: Any statement contained on any purchase order or similar document that is not specifically approved or acknowledged by NMT will not be considered as part of the agreement between the parties.

All purchasers shall furnish a TAX EXEMPTION or RESALE CERTIFICATE to NMT as directed by Multistate Tax Commission regulations. Future purchases may be delayed if this information is not furnished within 10 days of your opening order.

Please direct any questions concerning your account status to our Accounting Department. For inquiries concerning orders or shipments, please contact our Customer Service Department. You may reach either at 800-887-3370. Our business hours are: Monday - Friday, 8 a.m. - 5 p.m., CST.

GENERAL SHIPMENT POLICY & PROCEDURE: Please examine container(s) on receipt. Note any damage on the delivery bill and

have the driver sign it and acknowledge the damage. Contact NMT Customer Service Department to arrange for shipment of replacement merchandise.

All merchandise has been inspected prior to shipment; however, if you find shipping damage that was not obvious upon receipt or error in product received, call your Customer Service Representative at 800-887-3370. All claims for damage and shortage (container lost in transit) MUST BE MADE WITHIN 15 DAYS FROM DATE OF SHIPMENT. If you have any questions, call our Customer Service Dept.

GENERAL EXCHANGE POLICY & PROCEDURE: NMT has an authorized exchange policy of 60 days. Any authorized exchange, unless product has been shipped in error or is a defective product, will be charged a 15% restocking fee if returned within 60 days from ship date. Any unauthorized return will be charged a 50% restocking fee if returned within 60 days from ship date. NMT accepts no returns, authorized or unauthorized, after 60 days unless it is a defective product.

All returns initially must be pre-paid. If the item was shipped in error by NMT, or is defective product, your account will be credited for the return postage/freight. Exchange Authorization Numbers must be clearly marked on the outside of all packages.

For an Exchange Authorization Number call Customer Service (800-887-3370) or fax (254-662-1761). Have available: the date of purchase, invoice number, and the reason you wish to return the item. Discontinued product cannot be returned.

No refund checks will be issued, merchandise credit ONLY. All product remains the property of NMT until invoice is paid in full.

Special Notes: Since we have an ongoing goal of product improvement, we reserve the right to improve or alter product design and specifications without notice.

WARRANTIED PRODUCTS: If you replace a defective breast form from your stock, remove the warranty card from the box before giving the replacement form to the customer. You will need to place the warranty card in the new form that you receive from NMT. NMT will not include a warranty card with the replacement form.

The customer's replacement form is under warranty only from the date of the originally purchased form.

See these products and more on our website...www.nearlyme.org Call 800-887-3370 or fax 254-662-1760 to place an order or for more product information and merchandising options.

Visit these websites to see our other lines:
• www.tgtransforms.com
• www.nmtskincare.com

Also...

We offer training programs approved by BOC/ABC Mastectomy Fitter Certification as well as BOC and ABC annual CPE credit. Ask your sales representative about our latest workshops.

